

exquisite reasons
why choosing a
SafeGuard
Composite Door
will turn your house
into your home



# 1ST

# SafeGuard Composite Doors you'll love them!

All SafeGuard doors offer high quality protection for your home, as well as beauty that's much more than skin deep. Their richly grained surface is extremely durable, with a look and feel of a traditional timber door – but requires only minimal maintenance.











# BACKGROUND

A SafeGuard door has been designed to be both attractive and practical. We have a variety of distinctive doors and decorative glass ranges. All are available in a wealth of colours so you can design a door that makes a personal statement about you and your home. You'll also find lots of little design touches that set our doors apart from others ensuring your home can stand out from others around you.

When it comes to practicality, a SafeGuard Composite

Door more than measures up. It meets and exceeds all the UK's **security standards** for domestic doors as well as offering exceptional protection from the elements, something that's reflected in the fact that it's one of the most thermally efficient doors you can buy. Reducing heating bills and your carbon footprint.

# **CHOICE**

There are three SafeGuard ranges to choose from, The Traditional Range,
The Contemporary Range and The NEW Cottage Range offering over 50 standard door
styles. Nine standard colour options and a choice of over 36 Prestige colours. When
combined with over 100 decorative glass options that's a range of over 250,000 options!

Ultra secure multi point locking comes as standard on all our doors with a variety of high quality hardware that complements and enhances your door, from chrome handles to security chains and spy hole viewers.

For the ultimate finishing touch choose from one of our extensive decorative glass ranges. From traditional to modern, or even ultra modern with contemporary styles, the choice is vast. We offer triple glazed units for high performance heat and sound insulation.

Our triple glazed units have the added advantage of

protecting the decorative centre pane. It prevents

oxidisation of the lead caming (often associated with decorative double glazing) and keeps the intricate glass designs clean and dust free. A wipe over the smooth glass outer panes is all it takes to keep your decorative glass clean and sparkling.

So whether you want a traditional or modern entrance to your home our Safeguard door range will have a door for you.



# why our doors are number 1

SafeGuard composite doors are one of the UK's leading brands of residential doors, manufactured and assembled using only the best of components, you can rest assured these hand built doors are amongst the best available.

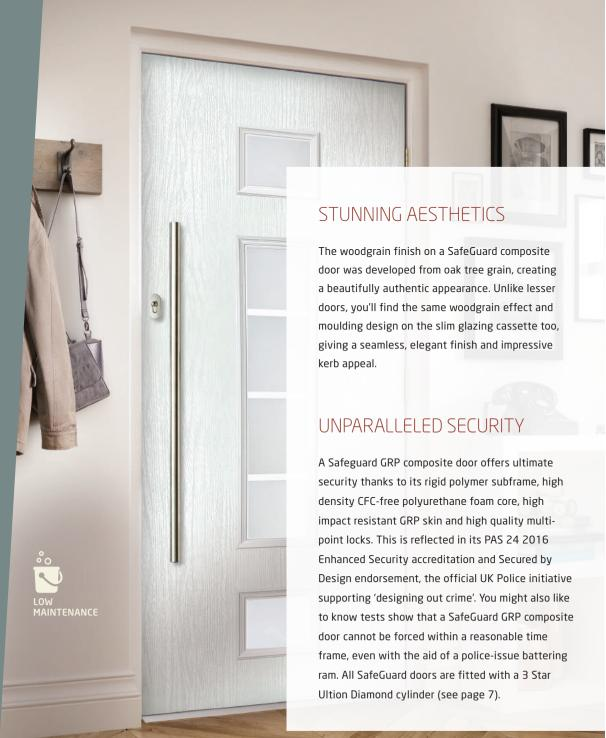














# **EXCEPTIONAL DURABILITY**

A SafeGuard GRP composite door's high impact resistant glass reinforced polyester (GRP) skin will maintain its pristine appearance in the face of everyday knocks and scratches and beyond. This durability is reflected in the comprehensive manufacturer's structural and surface warranties that come with every SafeGuard GRP composite door.

# **EXCELLENT WEATHERPROOFING**


A SafeGuard GRP composite door has water resistant polymer composite rails that protect its core. This means it won't suffer from water absorption which can lead to skin delamination and cause functional problems that lesser products have. Your door will keep the weather at bay and stay looking good for longer.

# SUPERB SOUND INSULATION

A SafeGuard GRP composite door has a weighted noise reduction of 31 decibels. It means you can be sure your new door will keep outside noise to a minimum, helping to make your home the haven you want it to be.

# LOW MAINTENANCE

Everything about a SafeGuard GRP composite door is designed to be easy to maintain, including the triple glazed insulated glass unit which encapsulates the delicate decorative glazing between two panes of clear glass, protecting it and making it easy to keep clean. An occasional wipe down with warm soapy water and a soft cloth is all a SafeGuard door needs to keep it looking great.



# RD feeling safe & secure

All Safeguard composite doors are fitted with a top quality multipoint locking system as standard and have been tested under stringent independent conditions against 'intruder attack'.

The SafeGuard door has been certified to PAS23 and PAS24 standards. PAS24 is an enhanced security performance test that not all doors can achieve, so if you want to ensure your home has the highest level of security you should always ask for a SafeGuard door by name.







# fitted as standard





Millions of doors in the UK can be opened quietly in under 20 seconds with normal tools.

Even the most secure multi-point hook mechanisms are disabled when the cylinder lock is snapped or bumped.

To guard against this all SafeGuard Composite doors are now fitted with the ultion locking cylinder as standard. The ultion lock has been designed to offer the ultimate defence against this and other well known cylinder lock attacks.





IF AN INTRUDER BREAKS INTO YOUR HOME BY SNAPPING ULTION ULTION WILL PAY YOU £1000

to register your lock for FREE @ www.ultion-lock.co.uk





## **PROTECTS FOR LONGER**

The close keyway wipes debris off the key to stop jamming and lockouts.

## 1 SOLD SECURE DIAMOND

The standard most 3 star locks can't achieve.



COMBINATIONS

Produced from the 11 pins

MAGNETS

Magnetised keys carry metal filings from other keys and coins into the lock.

# 4TH energy efficiency


A SafeGuard composite door is more energy efficient than a traditional timber door or a solid timber core composite door – **fact!** 

These days, we all worry about how much energy our homes use. The rising cost of our energy bills and our impact on the environment mean we want to keep our consumption to a minimum.


One of the best ways to do this is to choose thermally efficient products that keep warmth in and cold out, saving money and emissions.

When it comes to thermally efficient doors, a Safeguard GRP composite door is the best choice you can make.






Traditional timber panelled door



Solid timber core composite door



Safeguard composite door

The alphabetical, colour coded scales shown in this brochure follow the same grading system as that found in white goods with 'A' representing the most energy efficient.

The photos show the thermal efficiency of each of the doors we tested. The darker the blue, the less heat is being lost. Reds and greens - the predominant colours on the timber door - indicate high heat loss.

19% 17%

More thermally efficient than a 48mm solid timber core composite door.

More thermally efficient than a 44mm traditional panelled door.

Doors were tested at the University of Salford's Energy House. This represents a typical Salford 1919 terraced house and its construction represents 21% of the UK's current housing stock. The house has been reconstructed in a fully environmentally controllable chamber, in which climatic conditions can be maintained, varied, repeated and patterns monitored. For the test, the inside temperature of the Energy House was 25°C with an exterior temperature of 5°C.



# technical information

# CONSTRUCTION

Every Safeguard composite door is manufactured to the highest of standards to ensure it is strong, durable and secure. We have sold tens of thousands of doors to date, evidence of the quality and exacting specification we demand.

The door has a perimeter sub-frame of a solid, waterresistant polymer material, which is reinforced with Laminated Veneered Lumber (LVL). A thermoset GRP skin is bonded to this sub-frame and the core of the door is then filled with high density, 100% CFC-free polygrethane foam. Finally, water resistant polymer composite rails protect the core from damage or water absorption.

The door's core is what makes it so thermally efficient and so good at reducing sound. In fact, as you can see from the images on page 8, it is the most thermally efficient door on the market, increasing your home's energy efficiency and saving you money on your energy bills.

The high impact resistant thermoset GRP skin not only keeps your door looking good, it will not expand and contract laterally so your door will not crack or delaminate. All standard solid colours are pre-pigmented and beautifully through-coloured. All other colours are oversprayed with a durable paint that will not peel or crack.

# CARE AND MAINTENANCE

Your Safeguard composite door has been designed to be easy to maintain. To keep your door clean, prolong the life of the surface finish and protect your warranty, we recommend you wash it regularly using warm soapy water (washing up liquid is ideal) and a soft, lintfree cloth. If you live in a coastal area, in a heavily industrialised area or near a main road. you may need to clean your door more frequently. Some surface colours will degrade over time due to exposure to UV.

It is important that you DO NOT use any of the following on your door, as this may damage the surface finish.

- abrasive cleaners or scouring pads
- any type of bleach or solvent (e.g. white spirit, methylated spirit, cellulose thinners, acetone or nail varnish remover)
- any type of adhesives or tack for providing temporary protection or fixing of seasonal or other decorations etc
- high pressure or steam cleaners

# TECHNICAL FIGURES

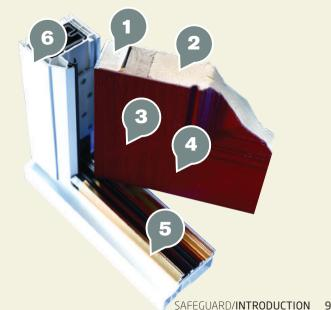
A Safeguard composite door has a wealth of facts and figures that prove its quality. The door:

- achieves BS 6375-1 for weather tightness, air, wind and water
- PAS24: 2016 Enhanced Security Standard, a prerequisite for achieving Secured by Design status
- reduces outdoor noise by an average of 31dB
- achieves Global Warming Potential (GWP) score of less than 5 and Ozone Depletion Potential (ODP) score of zero
- meets UK Building Regulations U value requirements of 1.6 W/M2K

In other words, everything about a Safeguard composite door has been designed to enhance your home for years to come.

# what makes our doors the best

- 1. Stable solid water resistant ploymer stiles and rails. Reinforced with [LVL] timber
- 2. High density insulation foam core
- 3. High impact resistant grained GRP skins
- 4. Weather tested to BS6375
- **5.** Slim low step over aluminium threshold with twin seals Part M compliant available
- 6. Dedicated 70mm reinforced PVC-U frame



# M TH

# the Prestige Colour Range

Let us inspire you with our selection of 36 Bespoke colours specially chosen for you. Available on any of our Traditional, Contemporary, Cottage and Stable doors.



**Note:** Whilst every effort is made in the printing process to replicate the RAL colours shown here, subtle shade differences may occur. For a more accurate representation of the colour please ask your installer to show you their 'Colour Swatch Book.'

# STANDARD COLOURS FOR THE TRADITIONAL & CONTEMPORARY RANGES

















# STANDARD COLOURS FOR THE NEW COTTAGE RANGE









# PRESTIGE COLOUR RANGE





Distant

Blue

**RAL 5023** 



**RAL 5002** 



**RAL 5009** 



**RAL 5015** 

Sky Blue



**RAL 5024** 





**RAL 4002** 



Rape Yellow

**RAL 1021** 





Pastel Violet

**RAL 4009** 

**RAL 3003** 



Blue Lilac

**RAL 4005** 

**RAL 3020** 



Signal Violet

**RAL 4008** 



**RAL 4007** 

**RAL 1033** 

Note:





Our Name for the colour RAL/BS ← number\*

**KEY** 

\*[RAL numbering is used for information defining standard colours for paint and coatings and is the most popular Central European Colour Standard used today.

Additional premiums and longer lead times apply to Prestige colours.

# doors, doors, doors...

# FOUR GREAT RANGES TO CHOOSE FROM

## Traditional: Offering an array of time honoured designs.

Contemporary: Dramatically positioned glazing creating a more modern feel.

**NEW Cottage:** A classic range with rustic charm.

## Stable: The perfect door for a traditional property.

# TRADITIONAL



PAGE 12-13



PAGE 12-13



PAGE 12-13



PAGE 14-15



PAGE 14-15



PAGE 16-17



PAGE 18-19



PAGE 20-21 PAGE 20-21



PAGE 22-23



PAGE 24-25

# CONTEMPORARY

MORTON

PAGE 26-27

PAGE 12-13

ARUNDEL



PAGE 26-27



PAGE 26-27



PAGE 28-29



PAGE 28-29

NEW COTTAGE



PAGE 28-29



PAGE 30-31



PAGE 32-33

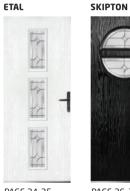


STABLE DOOR RANGE

**HAYDOCK** 

PAGE 32-33

AINTREE



PAGE 34-35



PAGE 36-37

# CONTEMPORARY CONTINUED RUFUS



PAGE 38-39







PAGE 40-41

WILLOW









PAGE 46

**EPSOM** KEMPTON PAGE 46



SAFEGUARD/INTRODUCTION 11

# 6 TH balmoral caernarfon & rochester

One of our most popular designs the Balmoral is a classic Georgian style door but with the availability of a vast selection of modern and traditional glass designs to add that personal touch.

Similar to the Balmoral's twin glass design are the Caernarfon and Rochester doors.

The Caernarfon has a rounded top offering a softer dimension to the glazing area whilst the Rochester's 'eye brow' design offers an elegant feel.

















Kara Glass Design (Red)




Palma Glass Design



Scotia Glass Design with Brass Caming



Savana Glass Design



Kara Glass Design with Zinc Caming



Sierra Glass Design

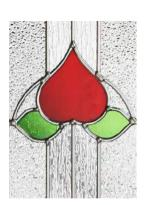


Aspen Glass Design

## BALMORAL DOOR DESIGN



Monza Glass Design



Edwardian Detail The Diamond backing glass features Rain detail.

## ROCHESTER DOOR DESIGN



Edwardian Glass Design

# PRESTIGE COLOURS YOU LOVE THE MOST



Let us inspire you with our selection of 9 Standard & 36 Bespoke colours.

green

Specially chosen for you. Available on any of our Traditional & Contemporary doors (see page 10).

Longer lead times and Premium rates apply to all Prestige colours.

## CAERNARFON DOOR DESIGN



Lunna Glass Design



Zinc Caming Available on all



Brass Caming Available on Kara, Scotia & Andorra only





Kara Coloured, Red, Green, Blue & Grey available in Zinc Caming Only

# edinburgh

Another classic door design offering a high level of privacy and the ability to customise using one of the arched top decorative glazing units.

Similar to the arch top of the Edinburgh is the Richmond door design featuring a traditional Georgian style glazing cassette. These doors can be supplied with clear or frosted glass and are double glazed as standard.













































Aspen Glass Design



Valentia Glass Design



Kara Glass Design with Zinc Caming



Andorra Glass Design with Zinc Caming



Palma Glass Design



Sierra Glass Design



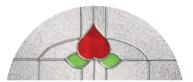
Savana Glass Design



Trieste Glass Design



Kara Glass Design (Red)



Edwardian Glass Design

## RICHMOND DOOR DESIGN



Obscure Glass see note below



SATIN Level 5

Level 3



LEAF

NOTE Double Glazed Units

WESTMINSTER Level 3

## **OBSCURE/FROSTED GLASS**

The Richmond door is available with a choice of five standard obscure patterns Bark, Leaf, Stipple, Westminster & Satin. See installer for more details.

## **EDINBURGH DOOR DESIGN**



Monza Glass Design

# PRESTIGE COLOURS YOU LOVE THE MOST



Let us inspire you with our selection of 9 Standard & 36 Bespoke colours.

green

Specially chosen for you. Available on any of our Traditional & Contemporary doors (see page 10).

Longer lead times and Premium rates apply to all Prestige colours.

## **EDINBURGH DOOR DESIGN**



Lunna Glass Design



Zinc Caming Available on all



Brass Caming Available on Kara, Scotia & Andorra only





KARA Coloured, Red, Green, Blue & Grey available in Zinc Caming Only

# durham

Enjoy a lighter brighter feel with the elegant arched design of the Durham door. Combine colour and unique glass designs to create a personalised entrance.

The large single glazed panel highlights the delicate intricacies of the glass within.



































## **DURHAM DOOR DESIGN**



Monza Glass Design



Trieste Glass Design

Savana Glass Design



Scotia Glass Design with Brass Caming



Sierra Glass Design



Lunna Glass Design





Sierra Detail



with Zinc Caming



# PRESTIGE COLOURS YOU LOVE THE MOST



green Let us inspire you with our selection of 9 Standard & 36 Bespoke colours.

Specially chosen for you. Available on any of our Traditional & Contemporary doors (see page 10).



Zinc Caming Available on all



Brass Caming Available on Kara, Scotia & Andorra only





KARA Coloured, Red, Green, Blue & Grey available in Zinc Caming Only

# leeds

The three glazing panes of the Leeds door allows you to create even more of a statement with many clever decorative glass creations available.

Offering a welcoming look whatever the weather.



































## LEEDS DOOR DESIGN



Trieste Glass Design




Andorra Glass Design with Zinc Caming



Palma Glass Design



Aspen Glass Design

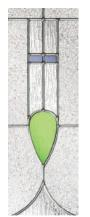




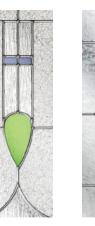




Lunna Glass Design



Edwardian Glass Design



Kara Glass Design (Green)

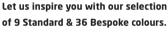


Lunna Detail

# PRESTIGE COLOURS YOU LOVE THE MOST



green Let us inspire you with our selection



Specially chosen for you. Available on any of our Traditional & Contemporary doors (see page 10).



Zinc Caming Available on all



Brass Caming Available on Kara, Scotia & Andorra only





KARA Coloured , Red, Green, Blue & Grey available in Zinc Caming Only

# alnwick

Classy twin top glazing adds sophistication to this already classic design whilst maintaining privacy and that feeling of security. For that ultimate feeling of security why not choose the Alnwick Solid with its six featured panels offering a safe and secure feeling to any home.































## ALNWICK DOOR DESIGN



Scotia Glass Design with Brass Caming



Aspen Glass Design



Valentia Glass Design



Andorra Glass Design with Zinc Caming




Palma Glass Design



Sierra Glass Design



Savana Glass Design



Kara Glass Design (Blue)



Trieste Glass Design



Edwardian Glass Design



Sierra Glass Design



Kara Red Detail



Monza Glass Design



Zinc Caming Available on all



Brass Caming Available on Kara, Scotia & Andorra only





KARA Coloured, Red, Green, Blue & Grey available in Zinc Caming Only







Let us inspire you with our selection of 9 Standard & 36 Bespoke colours.

Specially chosen for you. Available on any of our Traditional & Contemporary doors (see page 10).

# CONWY

This versatile door design is suitable for most entrances, from a main entrance to a kitchen door or even a garage door. The highly decorative glass designs available ensure you can make a grand entrance whilst maintaining maximum light into your home. Or control light and privacy by selecting our attractive integrated door blind, ideal for kitchens, rear doors & garages.







































## CONWY DOOR DESIGN



Andorra Glass Design with Zinc Caming



Kara Glass Design (Grey)

Kara Glass Design (Red)



Aspen Glass Design



Trieste Glass Design



Scotia Glass Design with Brass Caming



[Mini blinds are double glazed and available in white only]



Aspen Detail



Lunna Glass Design



# PRESTIGE COLOURS YOU LOVE THE MOST



Let us inspire you with our selection of 9 Standard & 36 Bespoke colours.

green

Specially chosen for you. Available on any of our Traditional & Contemporary doors (see page 10).



Zinc Caming Available on all



Brass Caming Available on Kara, Scotia & Andorra only





KARA Coloured, Red, Green, Blue & Grey available in Zinc Caming Only



# bowes

The Bowes is a relatively new addition to our range, its geometric design featuring four glazed areas giving it a solid feel whilst maintaining a high degree of light transference.

This design is a firm favourite with those with an eye for symmetry and the love of a classic design.







































## **BOWES DOOR DESIGN**



Palma Glass Design



Kara Glass Design with Brass Caming




Valentia Glass Design



Edwardian Glass Design





Kara Green Detail



Kara Glass Design (Red)











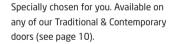
Kara Glass Design (Blue)





Let us inspire you with our selection of 9 Standard & 36 Bespoke colours.

green





Zinc Caming Available on all



Brass Caming Available on Kara, Scotia & Andorra only





KARA Coloured, Red, Green, Blue & Grey available in Zinc Caming Only



# 13TH morton arundel & dunster

One of our more popular contemporary designs the Morton has its four glazing apertures centrally aligned.

As an alternative to this the Arundel door always features the glazing to the handle side of the door whilst the Dunster door always aligns the glazing to the hinge side of the door.





## **ARUNDEL**

The four feature glazing apertures are always aligned to the handle side of the door.

## **MORTON**

One of our more popular modern designs that positions the glazing features centrally.

## **DUNSTER**

The four feature glazing apertures are always aligned to the hinge side of the door.







morton



dunster

CONTEMPORARY
DOOR STYLES

LANGE LANG



Kara Glass Design (Blue)



Aspen Glass Design



Scotia Glass Design with Brass Caming



Andorra Glass Design with Zinc Caming

# ARUNDEL DOOR DESIGN



Sierra Glass Design



Odessa Detail


## MORTON DOOR DESIGN



Palma Glass Design

**DUNSTER DOOR DESIGN** 

Lunna Glass Design



Kara Glass Design (Red)









Bloom Glass Design









Odessa Glass Design

# PRESTIGE COLOURS YOU LOVE THE MOST



chartwell green

Let us inspire you with our selection of 9 Standard & 36 Bespoke colours.

Specially chosen for you. Available on any of our Traditional & Contemporary doors (see page 10).



Zinc Caming Available on all



Brass Caming Available on Kara, Scotia & Andorra only






KARA Coloured, Red, Green, Blue & Grey available in Zinc Caming Only

wark peil & eye

Growing in popularity the Wark door design features a full length glass panel centrally positioned within the door.

The Peil and Eye designs offer a variation on this by always aligning the glass panel to the handle side of the Peil door and the hinge side on the Eye door. Often a standard obscure [frosted] pattern can offer a simple but effective feature.

Note: Standard obscure patterns are double glazed as standard.





## PEIL

The glass is always aligned to the handle side of the door.

## WARK

The glass is always aligned centrally.

### EYE

The glass is always aligned to the hinge side of the door.









eye



Canvas Glass Design



Radiant Glass Design



Canvas Glass Design



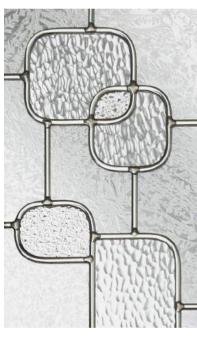
Radiant Glass Design



Canvas Glass Design

Radiant

Glass Design



Canvas Detail Beautiful flowing lines are the hallmark of these highly desirable designs

## PEIL DOOR DESIGN



Obscure Glass see note below



LEAF WESTMINSTER Level 3 Level 3

## **OBSCURE/FROSTED GLASS**

The Peil door is available with a choice of five standard obscure patterns Bark, Leaf, Stipple, Westminster & Satin. See installer for more details.

## WARK DOOR DESIGN



Canvas Glass Design

# PRESTIGE COLOURS YOU LOVE THE MOST



Let us inspire you with our selection of 9 Standard & 36 Bespoke colours.

green

Specially chosen for you. Available on any of our Traditional & Contemporary doors (see page 10).

Longer lead times and Premium rates apply to all Prestige colours.

## **EYE DOOR DESIGN**



Radiant Glass Design



Zinc Caming Available on all



Brass Caming Available on Kara, Scotia & Andorra only





KARA Coloured, Red, Green, Blue & Grey available in Zinc Caming Only



# 15<sup>TH</sup> somerton

Live life on the curve - this ultra modern door has five strategically positioned glazing apertures which form a curve around the handle side of the door offering differing glimpses of the outside world.









## SOMERTON DOOR DESIGN



Andorra Glass Design with Zinc Caming



Glacier Glass Design



Scotia Glass Design with Brass Caming



Sierra Glass Design



Scotia Glass Design with Brass Caming



Palma Glass Design



Breeze Glass Design

Glacier

Glass Design



Kara Glass Design with Zinc Caming



Lunna Glass Design




(Red)



Andorra detail shown with Zinc Caming



Aspen Glass Design



# PRESTIGE COLOURS YOU LOVE THE MOST



chartwell green

Let us inspire you with our selection of 9 Standard & 36 Bespoke colours.

Specially chosen for you. Available on any of our Traditional & Contemporary doors (see page 10).



Zinc Caming Available on all



Brass Caming Available on Kara, Scotia & Andorra only





KARA Coloured, Red, Green, Blue & Grey available in Zinc Caming Only

# 16 TH orford

The contemporary split panel design of the Orford, Lincoln and Barnard doors feature complementary featured glazing to be used to enhance their looks.

The Orford door has the panels aligned centrally whist the Lincoln has them aligned to the handle side with the Barnard aligning to the hinge side.





## LINCOLN

The two feature glazing apertures are always aligned to the handle side of the door.

## **ORFORD**

The feature glazing apertures are always aligned centrally in the door.

## **BARNARD**

The two feature glazing apertures are always aligned to the hinge side of the door.



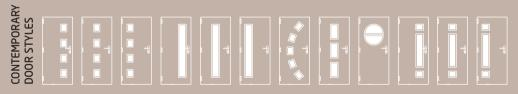




orford



barnard





Scotia Glass Design with Zinc Caming



Andorra Glass Design with Zinc Caming

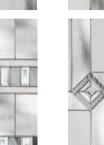


Palma Glass Design




Aspen Glass Design



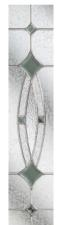


Sierra Savana Glass Design Glass Design





Lunna Aspen Glass Design Glass Design











Kara Glass Design (Blue)

## LINCOLN DOOR DESIGN



Valentia Glass Design



Valentia Detail

## ORFORD DOOR DESIGN



Kara Glass Design with Brass Caming

# PRESTIGE COLOURS YOU LOVE THE MOST



Let us inspire you with our selection of 9 Standard & 36 Bespoke colours.

green

Specially chosen for you. Available on any of our Traditional & Contemporary doors (see page 10).

Longer lead times and Premium rates apply to all Prestige colours.

## BARNARD DOOR DESIGN



Sierra Glass Design



Zinc Caming Available on all



Brass Caming Available on Kara, Scotia & Andorra only



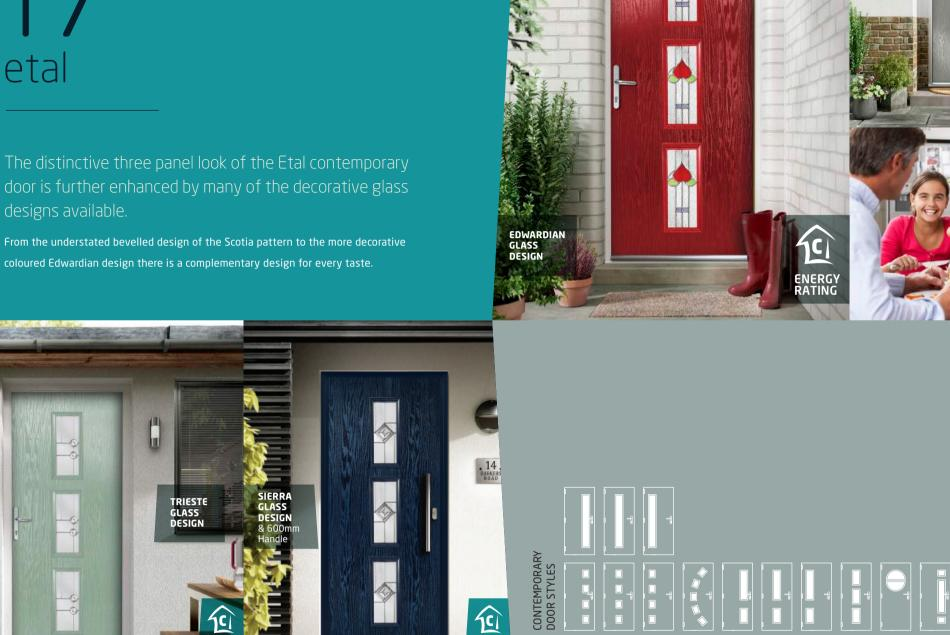



KARA Coloured, Red, Green, Blue & Grey available in Zinc Caming Only

# etal

The distinctive three panel look of the Etal contemporary door is further enhanced by many of the decorative glass

coloured Edwardian design there is a complementary design for every taste.





703

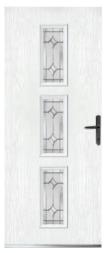
SAVANA GLASS DESIGN



## **ETAL DOOR DESIGN**



Andorra Glass Design with Zinc Caming



Palma Glass Design



Sierra Glass Design



Valentia Glass Design





Sierra Detail



Scotia Glass Design with Brass Caming



(Red)



Savana Glass Design



Trieste Glass Design



Aspen Glass Design



Lunna Glass Design

# PRESTIGE COLOURS YOU LOVE THE MOST



Let us inspire you with our selection of 9 Standard & 36 Bespoke colours.

green

Specially chosen for you. Available on any of our Traditional & Contemporary doors (see page 10).



Zinc Caming Available on all



Brass Caming Available on Kara, Scotia & Andorra only





KARA Coloured, Red, Green, Blue & Grey available in Zinc Caming Only

# 18<sup>TH</sup> skipton

There's a touch of the art deco about this contemporary classic design.

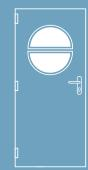
The two semi circles one mirroring the other combine to give a circular illusion that can become a real focal point to any home.






# **SKIPTON**

Sophisticated door styling with a cool choice of glazing options.





## SKIPTON DOOR DESIGN



Scotia Glass Design with Brass Caming



Edwardian Glass Design



Palma Glass Design

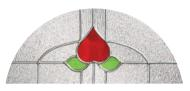


Valentia Glass Design





Kara Glass Design with Brass Caming






Edwardian Glass Design





Andorra Glass Design with Zinc Caming

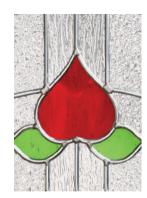




Lunna Glass Design



Andorra Glass Design with Zinc Caming



Edwardian Detail



Aspen Glass Design



(Green)

## PRESTIGE COLOURS YOU LOVE THE MOST



green

Let us inspire you with our selection of 9 Standard & 36 Bespoke colours.

Specially chosen for you. Available on any of our Traditional & Contemporary doors (see page 10).



Zinc Caming Available on all



Brass Caming Available on Kara, Scotia & Andorra only





KARA Coloured, Red, Green, Blue & Grey available in Zinc Caming Only

# 19 TH astley rufus & pickering

The Astley, Rufus and Pickering have, by popular demand, recently been added to our contemporary portfolio and its easy to see why.

Its use of two matching small glazing features set above and below a larger feature give the door a taller more refined look.





## RUFUS

The two feature glazing apertures are always aligned to the handle side of the door.

## **ASTLEY**

The feature glazing apertures are always aligned centrally in the door.

## **PICKERING**

The two feature glazing apertures are always aligned to the hinge side of the door.



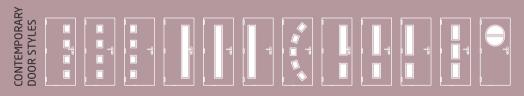




astley



pickering





Aspen Glass Design



Lunna Glass Design



Matrix Glass Design



Nevis Glass Design

















Lunna

Glass Design



Matrix Glass Design





Aspen Glass Design



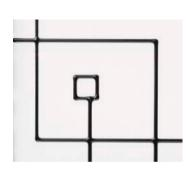


Nevis Glass Design

## RUFUS DOOR DESIGN



Aspen Glass Design



Matrix Detail

## ASTLEY DOOR DESIGN



Matrix Glass Design

## PRESTIGE COLOURS YOU LOVE THE MOST



Let us inspire you with our selection of 9 Standard & 36 Bespoke colours.

chartwell

green

Specially chosen for you. Available on any of our Traditional & Contemporary doors (see page 10).

Longer lead times and Premium rates apply to all Prestige colours.

## PICKERING DOOR DESIGN



Lunna Glass Design



Zinc Caming Available on all



Brass Caming Available on Kara, Scotia & Andorra only





KARA Coloured, Red, Green, Blue & Grey available in Zinc Caming Only

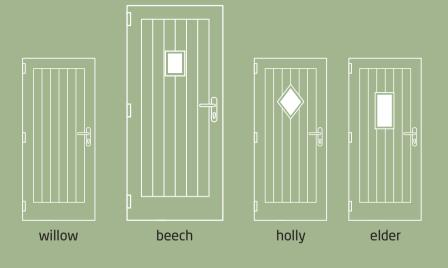
## 20TH

## Introducing our

## **New Distinctive Cottage Range**

A traditional tongue & grooved plank appearance with complementary top and bottom rails are the principal feature of all our new cottage range.

All offering that secure country side feel for either front or rear door installations. Thes simple designs offer you a classy and cosy look to your home.





## BEECH DOOR DESIGN



Sierra Glass Design



Scotia Glass Design with Brass Caming



Kara Glass Design with Brass Caming



Aspen Glass Design



Aspen Glass Design



Lunna Glass Design



Kara Glass Design (Blue)



Andorra detail shown with Zinc Caming

## PRESTIGE COLOURS YOU LOVE THE MOST



Let us inspire you with our selection of 4 Standard & 36 Bespoke colours.

chartwell

green





Zinc Caming Available on all



Brass Caming Available on Kara, Scotia & Andorra only





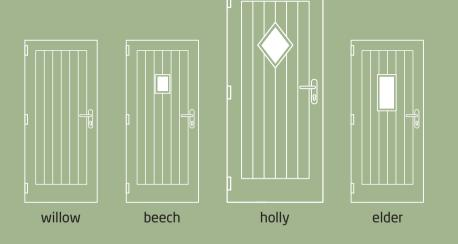
KARA Coloured, Red, Green, Blue & Grey available in Zinc Caming Only

## 21 ST holly

The Holly Diamond design offers traditional country style, but with an additional twist: an intriguing diamond-shaped glazing panel that makes your home a little different.

As Shirley Bassy would say

## Diamonds are forever'





## HOLLY DOOR DESIGN



Sierra Glass Design



Lunna Glass Design



Kara Glass Design with Zinc Caming



Savana Glass Design



Valentia Glass Design



Andorra Glass Design with Zinc Caming





Scotia Glass Design with Brass Caming



Trieste Glass Design



Aspen Glass Design



Palma Glass Design



Monza Detail

## PRESTIGE COLOURS YOU LOVE THE MOST





Let us inspire you with our selection of 4 Standard & 36 Bespoke colours.

Specially chosen for you. Available on any of our Traditional & Contemporary doors (see page 10).



Zinc Caming Available on all



Brass Caming Available on Kara, Scotia & Andorra only





KARA Coloured, Red, Green, Blue & Grey available in Zinc Caming Only

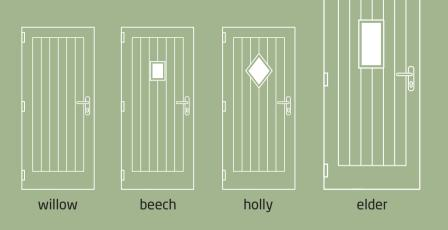
## 2 ND elder

Want that traditional Country Cottage feel...

Then you can't go wrong with our Elder new cottage design.

Its aesthetically proportioned glazing aperture gives that comforting feeling to a timeless design.

A wide selection of glass designs are available to enhance this design





## **ELDER DOOR DESIGN**



Aspen Glass Design



Monza Glass Design



Kara Glass Design with Zinc Caming



Trieste Glass Design



Scotia Glass Design

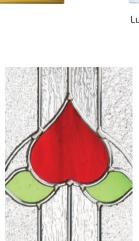
with Brass Caming

Savana Glass Design



Andorra Glass Design with Zinc Caming





Edwardian Detail







Zinc Caming Available on all



Brass Caming Available on Kara, Scotia & Andorra only





KARA Coloured, Red, Green, Blue & Grey available in Zinc

Caming Only

## PRESTIGE COLOURS YOU LOVE THE MOST





Let us inspire you with our selection of 4 Standard & 36 Bespoke colours.

Specially chosen for you. Available on any of our Traditional & Contemporary doors (see page 10).

## RD

## Stable Doors, Side Lights & Double Doors

## Stable Door Range

Additional glass ranges available. Epsom page 41, Haydock page 43 & Kempton page 45.



AINTREE



**HAYDOCK DOOR** Andorra Glass Design with Zinc Caming



**EPSOM DOOR** Kara Glass Design with Zinc Caming



**KEMPTON DOOR** Kara Glass Design with Brass Caming





## SIDE LIGHTS

## When you need more than just a door.

Many doors also have side panels that extend the decorative glazing over a wider area and make a stunning design statement. Our Balmoral, Caernarfon and Rochester doors also have matching side panels

available, allowing you to upgrade that perfect design statement. The side panels offer all the benefits of our GRP composite doors and mean you can create the complete entrance.

Easy to operate High Security adjustable multipoint locking systems are also included as standard.



**CAERNARFON DOOR & SINGLE SIDE LIGHT** with Aspen glass design



**PEIL DOORS** RUBY RED with Radiant glass design



**MORTON DOORS** with Palma glass design

## THE SAFEGUARD DOUBLE DOOR RANGE

## **Stunning Aesthetics**

For those of you with a Grand Entrance to create then look no further than a SafeGuard 'Double Door' set.

Based on our existing Traditional & Contemporary door ranges a pair of matching doors can be brought

together to create that stunning entrance only limited in design by your own imagination. Any of our double doors can also be created using any of the Prestige colours (see page 10)



# 24TH and finally...

...whatever design, style or colour

- we can promise your new front door will be a beautiful addition to your home.



Door and glass colours shown in this brochure should be used for guidance only as the limitations in photographic and printing processes may mean that colours of products vary from those illustrated. All doors are provided with white internal skins, as standard, although Golden Oak and Rosewood are also available stained on both sides. Bespoke coloured doors as per page 10 can be painted on one or both sides. All information in this publication is provided for guidance only and is given in good faith. SafeGuard reserve the right to alter specifications without prior notice. All images are for illustration purposes only. Safeguard have a policy of continuous improvement and reserve the right to change specification and designs at any time without notice. Please check with your installer prior to ordering to confirm availability of your specification requirements.

30390 SafeGuard Composite Door Collection Brochure Jan 2018.

